

(I) WX288 only.

6.I

8.1

Downloaded from http://www.gsmarc.com

to the device for proper functionality.



3.1 Making a call

Dial the desired number then press the 🖵 key to place the call. If You can access your call memory by pressing the 🖵 key from the you make a mistake, you can delete the incorrect digits by pressing the main screen. right softkey

To hang up the call, press the 💿 key

Making an emergency call

If your phone is covered by the network, dial emergency number and GPRS counter, Beep duration. press the u key to make an emergency call. This works even without a SIM card and without typing the PIN code or unlocking the **4.3** Call settings keypad

3.2 Calling your voicemail (1)

To access your voicemail, hold down the 1 ... key.

3.3 Receiving a call

When you receive an incoming call, press the u key to talk and 5.1 Consulting your directory then hang up using the 🕤 key.

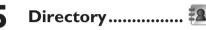
3.4 Available functions during the call

4.1 Call memory

4.2 Billing

You can access different items with this option: Amount, Duration,

You can access a number of items with this option: Call waiting, Call forwarding, Call barring, Caller ID, Line switching, Auto redial.



To access the **directory** from the main screen, press the **OK** key and select the **select** icon from the menu.

5.2 Creating a file

Select the directory in which you wish to create a file, press the "Options" softkey, select "Create file" then OK.

() Contact your network operator to check service availability

Legal and Safety

Battery Use & Safety

Important: Handle and store batteries properly to avoid injury that came with your phone are recommended for use. or damage. Most battery issues arise from improper handling of Important: Refer to Motorola's warranty for details of coverage and batteries, and particularly from the continued use of damaged batteries. exclusions. DON'Ts

- Don't disassemble, crush, puncture, shred or otherwise attempt to change the form of your battery.
- Don't let the phone or battery come in contact with water. Water can get into the phone's circuits, leading to corrosion. If the phone and/or battery get wet, have them checked by your carrier or contact Motorola, even if they appear to be
- working properly. · Don't allow the battery to touch metal objects. If metal objects, such as jewellery, stay in prolonged contact with the
- Don't place your battery near a heat source. Excessive heat can damage the phone or the battery. High temperatures can cause the battery to swell, leak or malfunction. Therefore:
- Do not dry a wet or damp battery with an appliance or heat source, such as a hair dryer or microwave oven
- Avoid leaving your phone in your car in high temperatures. DOs
- Do avoid dropping the battery or phone. Dropping these items, especially on a hard surface, can potentially cause damage. Do contact your service provider or Motorola if your
- phone or battery has been damaged by being dropped or by high temperatures.

Important: Use Motorola Original products for quality assurance and safeguards. To aid consumers in identifying authentic Motorola batteries from non-original or counterfeit batteries (that may not have adequate safety protection), Motorola provides holograms on its batteries. Consumers should confirm that any battery they purchase has a "Motorola Original" hologram.

Note: Some mobile phones may contain a non Motorola-branded battery without a hologram when purchased. Those batteries are designed for use with your phone. If a replacement is needed, and a Motorola-branded battery is not available, only the type and model

Warning: Use of an improper battery or charger may present a risk of fire, explosion, leakage or other hazard.

Proper and safe battery disposal and recycling: Proper battery disposal is not only important for safety, it also benefits the environment. Consumers may recycle their used batteries in many retail or service provider locations. Additional information on proper disposal and recycling may be found on the Web:

www.motorola.com/recycling

• www.rbrc.org/call2recycle/ (in English only)

Disposal: Promptly dispose of used batteries in accordance with local regulations. Contact your local recycling centre or national recycling organisations for more information on how to dispose of batteries.

Warning: Never dispose of batteries in a fire because they may explode

• Battery Charging

Notes for charging your phone's battery:

- When charging your battery, keep it near room temperature. Never expose batteries to temperatures below 0°C (32°F) or above 45°C (113°F) when charging.
- New batteries are not fully charged
- New batteries or batteries stored for a long time may take more time to charge.
- Motorola batteries and charging systems have circuitry that protects the battery from damage from overcharging.
- If your battery is fully discharged, the phone may not display a charging indicator during the first 5~15 minutes whilst charging.



Specific Absorption Rate

Your model wireless phone meets international guidelines for exposure to radio waves

Your mobile device is a radio transmitter and receiver. It is designed compliance with: not to exceed the limits for exposure to radio waves recommended • The essential requirements and other relevant by international guidelines. These guidelines were developed by the provisions of Directive 1999/5/EC independent scientific organisation ICNIRP and include safety margins • All other relevant EU Directives designed to assure the protection of all persons, regardless of age and health and to account for any variations in measurements

The guidelines use a unit of measurement known as the Specific Absorption Rate (SAR). The ICNIRP SAR limit for mobile devices used by the general public is 2 watts per kilogram (W/kg) and the highest SAR value for this mobile device when tested at the ear is 1.24 W/kg. As mobile devices offer a range of functions, they can be used in other positions, such as on the body as described in this guide. In this case, the highest tested SAR value is 1.26 W/kg. The tests are carried out The above gives an example of a typical Product Approval Number.

As SAR is measured utilising the mobile device's highest transmitting product's label in the "Search" bar on the Web site. power, the actual SAR of this mobile device while operating is typically • Safety & General Information below that indicated above. This is due to automatic changes to the This section contains important information on the safe and In an aircraft, turn off your mobile device whenever instructed to do level required to reach the network.

While there may be differences between the SAR levels of various mobile devices and at various positions, they meet the governmental requirements for safe exposure. Please note that improvements to this product model could cause differences in the SAR value for later products; in all cases, products are designed to be within the guidelines. The World Health Organisation has stated that present scientific power level at which your mobile device transmits. information does not indicate the need for any special precautions for the use of mobile devices. They note that if you want to reduce your exposure, then you can do so by limiting the length of calls or using a hands-free device to keep the mobile device away from the head and Operational Precautions body.

(http://www.motorola.com/rfhealth)

• Caring for the Environment by Recycling This symbol on a Motorola product means the product should

not be disposed of with household waste. Disposal of your Mobile Device & Accessories

Please do not dispose of mobile devices or electrical accessories (such as chargers, headsets or batteries) with your household waste. Do not dispose of your battery or mobile device in a fire. These items should be disposed of

in accordance with the national collection and recycling schemes operated by your local or regional authority. Alternatively, you may return unwanted mobile devices and electrical accessories to any If you have further questions regarding how the use of your mobile Motorola Approved Service Centre in your region. Details of information on Motorola recycling activities can be found at: www.motorola.com/recycling

Disposal of your Mobile Device Packaging & Product Guide Product packaging and product guides should only be disposed of in Check the laws and regulations on the use of mobile devices accordance with national collection and recycling requirements. Please and their accessories in the areas where you drive. Always contact your regional authorities for more details.

Privacy & Data Security

Motorola understands that privacy and data security are important to everyone. Given that some features of your mobile device may affect information. your privacy or data security, please follow these recommendations to Your mobile device lets you communicate by voice and data, almost enhance protection of your information


• Monitor access -- Keep your mobile device with you and do not leave it where others may have unmonitored access. Lock your device's keypad where this feature is available.

• Keep software up to date -- If Motorola or a software/application vendor releases a patch or software fix for

your mobile device that updates the device's security, install it as soon as possible.

• Erase before recycling --Delete personal information or data from your mobile device prior to disposing of it or turning it in for recycling. For instructions on how to delete all personal information from your device, see your product guide.

European Union Directives Conformance





in accordance with international guidelines for testing. The SAR You can view your product's Declaration of Conformity (DoC) to information includes the Motorola testing protocol, assessment Directive 1999/5/EC (to R&TTE Directive) at www.motorola.com/rtte. procedure and measurement uncertainty range for this product. To find your DoC, enter the Product Approval Number from your Follow Instructions to Avoid Interference Problems

power level of the mobile device to ensure it only uses the minimum efficient operation of your mobile device. Read this so by airline staff. If your mobile device offers an aeroplane mode or information before using your mobile device.

Exposure to Radio Frequency (RF) Energy

Your mobile device contains a transmitter and receiver. When it is If you have an implantable medical device, such as a pacemaker or ON, it receives and transmits RF energy. When you communicate defibrillator, consult your doctor before using this mobile device.

requirements in your country concerning exposure of human beings to RF energy.

For optimal mobile device performance, and to be sure that human Additional information can be found on the Web sites of the World exposure to RF energy does not exceed the guidelines set forth in the Health Organisation (http://www.who.int/emf) and Motorola, Inc. relevant standards, always follow these instructions and precautions.

> Note: For information on backing up your mobile device data before erasing it, go to www.motorola.com and navigate to the "downloads" section of the consumer Web page for "Motorola Backup" or "Motorola Phone Tools".

• Understanding AGPS -- To provide location information for emergency calls, certain Motorola mobile devices incorporate Assisted Global Positioning System (AGPS) technology. AGPS technology can also be used in non-emergency applications to track and monitor a user's location, for example, to provide driving directions. Users who prefer not to permit such tracking and monitoring should avoid using such applications.

device may impact your privacy or data security, please contact Motorola-approved national recycling schemes and further Motorola at privacy@motorola.com, or contact your service provider

Smart Practices While Driving Drive Safe, Call Smart

obey them. The use of these devices may be prohibited or restricted in certain areas -- for example, hands-free use only. Go to www.motorola.com/callsmart (in English only) for more

anywhere, anytime, wherever wireless service is available and safe conditions allow. When driving a car, driving is your first responsibility. If you choose to use your mobile device while driving, remember the following tips:

• Get to know your Motorola mobile device and its features such as speed dial and redial. If available, these features help you to place your call without taking your attention off the road. Position your mobile device within easy

reach Be able to access your mobile device without removing your eyes from the road. If you receive an incoming call at an inconvenient time, if possible, let your voicemail answer it for you.

Product Operation

When placing or receiving a phone call, hold your mobile device just like you would a landline phone.

If you wear the mobile device on your body, always place the mobile device in a Motorola-supplied or approved clip, holder, holster, case **Driving Precautions** or body harness. If you do not use a body-worn accessory supplied or The use of wireless phones while driving may cause distraction. approved by Motorola, keep the mobile device and its antenna at least Discontinue a call if you can't concentrate on driving. 2.5 centimetres (Linch) from your body when transmitting Using accessories not supplied or approved by Motorola may cause prohibited or restricted in certain areas. Always obey the laws and

www.motorola.com

RF Energy Interference/Compatibility

Nearly every electronic device is subject to RF energy interference Obey all posted signs when using mobile devices in public areas. from external sources if inadequately shielded, designed or otherwise configured for RF energy compatibility. In some circumstances, you mobile device may cause interference with other devices.

Turn off your mobile device in any location where posted notices air contains chemical utariser of storage reduced of a car and the instruct you to do so.

similar feature, consult airline staff about using it in-flight.

Implantable Medical Devices

using your mobile device, the system handling your call controls the Persons with implantable medical devices should observe the following precautions

- Your mobile device is designed to comply with local regulatory ALWAYS keep the mobile device more than 20 centimetres (8 inches) from the implantable medical device when the mobile device is turned ON.
 - DO NOT carry the mobile device in the breast pocket. Use the ear opposite the implantable medical device to minimise
 - the potential for interference.

Turn OFF the mobile device immediately if you have any reason to suspect that interference is taking place.

• Let the person you are speaking to know you are driving; • Content Copyright if necessary, suspend the call in heavy traffic or hazardous weather conditions Rain sleet snow ice and even heavy traffic provisions of the Copyright Laws of the United States and other can be hazardous

• Do not take notes or look up phone numbers while driving. lotting down a "to do" list or going through your address book takes attention away from your primary responsibility-driving safely.

• Dial sensibly and assess the traffic; if possible, place calls when your car is not moving or before pulling into traffic If you must make a call while moving, dial only a few numbers, check the road and your mirrors, then continue.

 Do not engage in stressful or emotional conversations that may be distracting. Make people you are talking to aware you are driving and suspend conversations that can divert your attention away from the road.

• Use your mobile device to call for help. Dial 999 or another local emergency number in the case of fire, traffic accident or medical emergencies (wherever wireless phone service is available). • Use your mobile device to help others in emergencies. If you see a road accident, crime in progress or other serious emergency where lives are in danger, call 999 or another local emergency number (wherever wireless phone service is available). as you would want others to do for you.

Call roadside assistance or a special non-emergency wireless assistance number when necessary. If you see a broken-down vehicle posing no serious hazard, a broken traffic signal, a minor traffic accident where no one appears injured or a vehicle you know to be stolen, call roadside assistance or another special non-emergency wireless number (wherever wireless phone service is available)

Read and follow the directions from the manufacturer of your implantable medical device. If you have any questions about using your mobile device with your implantable medical device, consult your health care provider

Additionally, the use of wireless devices and their accessories may be

your mobile device to exceed RF energy exposure guidelines. For a list regulations on the use of these products. of Motorola-supplied or approved accessories, visit our Web site at: Responsible driving practices can be found in "Smart Practices While Driving".

Operational Warnings

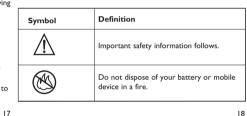
Potentially Explosive Atmospheres

Areas with potentially explosive atmospheres are often, but not always, posted and can include fuelling areas, such as below decks on boats, fuel or chemical transfer or storage facilities or areas where the **Batteries & Chargers**

When you are in such an area, turn off your mobile device and do not For more information, see "Battery Use & Safety". remove, install or charge batteries. In such areas, sparks can occur and Keep Your Mobile Device and Its Accessories Away

Symbol Kev

Your battery, charger or mobile device may contain symbols, defined For example: as follows:



Changes or modifications made in the radio phone, not expressly approved by Motorola, will void the user's

WX288 Bluetooth QD ID B013793

following: U.S. Pat. Nos. 5,187,480, 5,818,437, 5.945.928, 5.953.541, 6.011.554, 6.286.064, 6.307.548, 6 307 549 and 6 636 162 6 646 573. European Pat Nos. 0 842 463 (96927260.8), 1 010 057 (98903671.0), I 018 069 (98950708.2); and additional patents are pending worldwide

• Errors and Omissions

Certain mobile phone features are dependent on the capabilities and settings of your service provider's network. Additionally, certain features may not be activated by your service provider, and/or the provider's network settings may limit the feature's functionality. Always contact your service provider about feature availability and functionality. All features, functionality, and other product specifications, as well as the information contained in this user's guide are based upon the latest available information and are believed to be Bluetooth SIG, Inc. and any use of such marks by Motorola and its affiliates is under license. Other accurate at the time of printing. Motorola reserves the right to change

trademarks and trade names are those of their or modify any information or specifications without notice or respective owners obligation

is a registered trademark of Obigo AB

Corporation and/or

eZiText[™] and Zi[™] are trademarks of Zi

The Bluetooth word mark and logos are owned by the



zicorporation its Affiliates.

Your battery or mobile device may require recycling in accordance with local laws. Contact your local regulatory authorities for more information Do not dispose of your battery or mobile device with normal household waste. Do not let your battery, charger or , mobile device get wet Listening at full volume to music or voice through a headset may damage your

Symbo

present a danger of fire, explosion, leakage or other hazard. • Limit the amount of time you use headsets or headphones at high

Definition

From Small Children

These products are not toys and may be hazardous to small children.

• A choking hazard may exist for small, detachable parts. Improper use could result in loud sounds, possibly causing hearing

 Improperly handled batteries could overheat and cause a burn. Glass Parts

Some parts of your mobile device may be made of glass. This glass could break if the product is dropped on a hard surface or receives a substantial impact. If glass breaks, do not touch or attempt to remove. Stop using your mobile device until the glass is replaced by a qualified service centre.

18 Caution: The unauthorised copying of copyrighted materials is contrary to the

authority to operate the equipment

T9 Text Input is licensed under one or more of the

Obigo®

C eZiText"

you are authorised or legally permitted to copy. If you are uncertain about your right to copy any material, please contact your legal Disc. • Software Copyright Notice

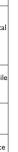
Motorola products may include copyrighted Motorola and third-party software stored in semiconductor memories or other media. Laws in the United States and other countries preserve for Motorola and third-party software providers certain exclusive rights for copyrighted

countries. This device is intended solely for copying non-copyrighted

materials, materials in which you own the copyright or materials which

software, such as the exclusive rights to distribute or reproduce the **Protection against theft** (1) copyrighted software. Accordingly, any copyrighted software Your telephone is identified by an IMEI (phone serial number) shown contained in Motorola products may not be modified, reverse- on the packaging label and in the product's memory. We recommend engineered, distributed or reproduced in any manner to the extent that you note the number the first time you use your telephone by allowed by law. Furthermore, the purchase of Motorola products shall entering * # 0 6 # and keep it in a safe place. It may be requested by not be deemed to grant, either directly or by implication or estoppel the police or your operator if your telephone is stolen. This number or otherwise, any licence under the copyrights, patents or patent allows your mobile telephone to be blocked preventing a third person applications of Motorola or any third-party software provider, except from using it, even with a different SIM card. for the normal, non-exclusive, royalty-free licence to use that arises by () Contact your network operator for service availability. operation of law in the sale of a product. LICENCES

Seizures/Blackouts



Some people may be susceptible to epileptic seizures or blackouts To care for your Motorola phone, please keep it away from: when exposed to flashing lights, such as when playing video games. These may occur even if a person has never had a previous seizure or blackout

If you have experienced seizures or blackouts or if you have a family history of such occurrences, please consult your doctor before playing video games or enabling a flashing-lights feature (if available) on your mobile device

Discontinue use and consult a doctor if any of the following symptoms occur: convulsion, eye or muscle twitching, loss of awareness, involuntary movements or disorientation. It is always a good idea to hold the screen away from your eyes, leave the lights on in the room, take a 15-minute break every hour and stop use if you are tired.

Caution About High Volume Usage

Warning: Exposure to loud noise from any source for extended periods of time may affect your hearing. The louder the volume sound level, the less time is required before your hearing could be affected. To protect your



volume

Avoid turning up the volume to block out noisy surroundings

• Turn the volume down if you can't hear people speaking near you. If you experience hearing discomfort, including the sensation of pressure or fullness in your ears, ringing in your ears or muffled speech, you should stop listening to the device through your headset or headphones and have your hearing checked.

For more information about hearing, see our Web site www.motorola.com/hearingsafety (in English only).

Repetitive Motion

When you repetitively perform actions such as pressing keys or Source: WHO Fact Sheet 193 entering finger-written characters, you may experience occasional Further information: http://www.who.int/peh-emf discomfort in your hands, arms, shoulders, neck or other parts of your body. If you continue to have discomfort during or after such use, stop use and see a doctor. [Jan0109]

• Use & Care

liquids of any kind

extreme heat or cold

45°C/113°E

microwayes

dust and dirt

or dryer, as this may damage the phone.

Don't expose your phone to water, rain, extreme

humidity sweat or other moisture. If it does get wet

don't try to accelerate drying with the use of an oven

Avoid temperatures below 0°C/32°F or above

Don't try to dry your phone in a microwave oven.







other inappropriate materials

To clean your phone, use only a dry soft cloth. Do not use alcohol or other cleaning solutions.

Don't expose your phone to dust, dirt, sand, food or



the ground

Don't drop your phone.

• Information from the World Health Organisation

Present scientific information does not indicate the need for any special precautions for the use of mobile phones. If you are concerned, you may want to limit your own or your children's RF exposure by limiting the length of calls or by using handsfree devices to keep mobile phones away from your head and body.

20